





## South Florida Personalization Options **SALES PRESENTATION**

# GenYou

#### INTERNAL DOCUMENT- NOT FOR DISTRIBUTION

### Raised Tray and Framed Drop Soffit Ceiling Options



**Owner's Suite Dropped Soffit** 

Available Upgrade



**Dining Room Dropped Soffit** Upgrade Available on Select Floor Plans



**Den / Flex Area Dropped Soffit** Available Upgrade

\*\*Crown Molding\*\* Optional Upgrade in Select Dropped Soffit / Tray Ceiling Locations



**Gathering Room Raised Single Tray** 

Upgrade Available on Select Floor Plans



**Gathering Room Raised Double Tray** 

Upgrade Available on Select Floor Plans

#### INTERNAL DOCUMENT- NOT FOR DISTRIBUTION

### **Front Doors**

### **STANDARD DOORS** (per Elevation Theme)







Craftsman



Coastal

#### INTERNAL DOCUMENT- NOT FOR DISTRIBUTION

### **Doors**

### Optional Glass Front Door Upgrade (per Elevation Theme)

#### \*Optional Impact Glass Available







Maple Park



Pembridge




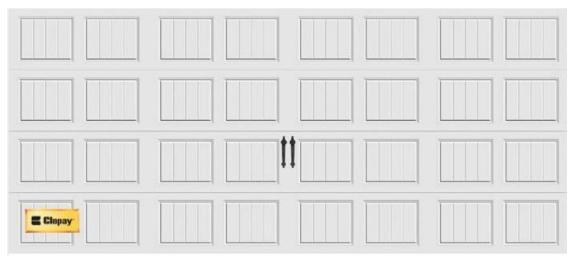
Axis

#### INTERNAL DOCUMENT- NOT FOR DISTRIBUTION

### **Garage Doors**

(Determined by Elevation Theme)





Florida Mediterranean – Shiplap Design

Craftsman or Coastal – Short Panel Design

#### INTERNAL DOCUMENT- NOT FOR DISTRIBUTION



### Zero Corner Slider

Frame colors vary by community (White or Bronze)
Available per Plan



### **Pocket Slider**

Frame colors vary by community (White or Bronze)
Available per Plan

#### INTERNAL DOCUMENT- NOT FOR DISTRIBUTION

### **Electric Floor Outlet**

Location Varies Per Plan



### **Pull Down Stairs with Attic Storage**

Not available on all floor plans



#### INTERNAL DOCUMENT- NOT FOR DISTRIBUTION



Structural Den Option
Standard, Wooden
Double-Doors



Optional Glass Door Upgrade Single-Pane Glass




Optional Glass Door Upgrade Gridded-Glass

#### INTERNAL DOCUMENT- NOT FOR DISTRIBUTION



**Screened Patio Extension** 



Additional Bedrooms
(Availability Varies per Plan)

#### INTERNAL DOCUMENT- NOT FOR DISTRIBUTION



### **Sunroom Option**

(Available per Plan)

#### INTERNAL DOCUMENT - NOT FOR DISTRIBUTION

### **Structural Bathroom Options**




Standard Framed-Glass,
Walk-in Shower

Owner's Bath



Optional Walk-in "Super Shower" Owner's Bath

Dimensions Vary per Plan




Optional Tub Upgrade - Owner's Bath

Configuration Varies per Plan

INTERNAL DOCUMENT- NOT FOR DISTRIBUTION

### **Structural Bathroom Options**



Standard Tub/Shower
in Secondary Bathrooms



Walk-in Shower In Lieu Of Tub

Option in Secondary Bathrooms
(\*Doors may be Swinging or Bypass per Plan,
Framed or Upgrade to Frameless.)




Pool Bath

Availability & Configuration

Varies per Plan

#### INTERNAL DOCUMENT- NOT FOR DISTRIBUTION



Finished Utility Room
(Layout Varies per Plan)



<u>Utility Sink</u> (Available in Garage <u>or</u> Utility Room)



#### INTERNAL DOCUMENT- NOT FOR DISTRIBUTION

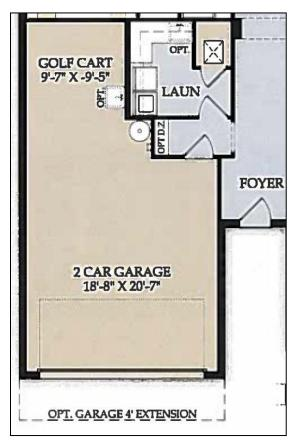




### **Loft Option**

Availability Varies per Plan (Includes Bedroom and Bathroom)

#### INTERNAL DOCUMENT- NOT FOR DISTRIBUTION



4' Garage Extension
Per plan



Includes gas line where available & electrical, water & drain lines, ventilation through ceiling and full privacy wall.

#### INTERNAL DOCUMENT- NOT FOR DISTRIBUTION

### Base Appliance Package-Whirlpool

Gas oven / range pictured





**WFG515S0JS** 



WDF520PADM



**WMH31017HS** 

#### INTERNAL DOCUMENT- NOT FOR DISTRIBUTION

### Level 1 Appliance Package-Whirlpool





WFG550S0LZ



WDT730PAHZ



WMH32519HZ

#### INTERNAL DOCUMENT- NOT FOR DISTRIBUTION

### Level 2 Appliance Package-KitchenAid





KSGG700ESS



KDTE204KPS



KMHC319ESS

#### INTERNAL DOCUMENT- NOT FOR DISTRIBUTION



# Built-In Appliances Level 1 - Whirlpool

**STRUCTURAL** 



UXT5536AAS



WCG55US6HS



WDT730PAHZ





WMC50522HZ / WOS51EC0HS / MK2220AS/Z

#### INTERNAL DOCUMENT- NOT FOR DISTRIBUTION






**UXT5536AAS** 



KCGS556ESS

# Built-In Appliances Level 2 - Kitchen Aid STRUCTURAL



KDTM404KPS



KMCS3022GSS / KOSE500ESS / MK2220AS/Z

#### INTERNAL DOCUMENT- NOT FOR DISTRIBUTION

### **STRUCTURAL**



# **Built-In Appliances**

### **Level 3 - Kitchen Aid**



UXT5536AAS



KDTM404KPS



KCGS556ESS



**KOSE500ESS** 





KMCS3022GSS / KOSE500ESS / MK2220AS/Z

#### INTERNAL DOCUMENT- NOT FOR DISTRIBUTION

### **Wood Hood for Built-In Kitchens**



**Upgraded Wood Hood** 

Available w/ Built-In Appliance Packages Only



### **Refrigerators - Whirlpool**





Base – SxS Standard Depth (76040 / SKU - WRS315SDHM)



Level 2 – SxS Counter Depth (76041 / SKU - WRS571CIHZ)



**Level 3 – Quad Door, Counter Depth** (76047 / SKU - WRQA59CNKZ)

#### INTERNAL DOCUMENT- NOT FOR DISTRIBUTION

### **Refrigerators - Kitchen Aid**



Level 4 – KA SxS Counter Depth (76042 / SKU - KRSC703HPS)

KA Beverage Refrigerator 76044/76043 (L/R) / SKU - KUBL314KSS



**KA Wine Refrigerator** 76046/76045 (L/R) / SKU - KUWL314KSS



Wine/Beverage Refrigerators Available in select Floor Plans Only




#### INTERNAL DOCUMENT- NOT FOR DISTRIBUTION

#### **Included - 4" Backsplash**



\*Possible to delete so Backsplash can be added later.



#### INTERNAL DOCUMENT- NOT FOR DISTRIBUTION

#### \*Installed Stack Bond or 50% Offset

# Kitchen Backsplashes Group 2

#### 3" x 6" Subway Tiles

3" x 6" Beveled Subway Tiles



3"x6" Bright Glaze White Ice



3"x6" Bright Glaze-Tender Grey



3"x6" Bright Glaze-White Ice (Bevel)



3"x6" Bright Glaze-Tender Gray

#### 3" x 6" Maiolica Subway Tiles w/Slight Wave Texture



3"x 6" Maiolica - Aqua



3"x 6" Maiolica – Biscuit



3"x 6" Maiolica - Tender Gray



3"x 6" Maiolica - White


#### INTERNAL DOCUMENT- NOT FOR DISTRIBUTION

### Group 3

3" x 11" Eden Distressed Brick Porcelain

3"x6" Bright Glaze Herringbone





Cotone





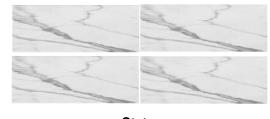
Installed stack bond or 50% offset (no Listello)

3" x 12" Bricklane White



Installed 50% offset

4"x12" Suite







Arabesque

Installed stack bond or 50% Offset

#### INTERNAL DOCUMENT- NOT FOR DISTRIBUTION

### <u>Kitchen Backsplashes</u> <u>Group 3</u>

6" x 6" Porcelain - Installed Stack Bond




#### 3" x 12" Porcelain – Installed Stack Bond (Horizontal)




#### INTERNAL DOCUMENT - NOT FOR DISTRIBUTION

### <u>Kitchen Backsplashes</u> <u>Group 3</u>

8" x 8" Porcelain Patterns. Backsplashes are 18" tall, so there will be a 2" cut tile.



#### **Ceramic Hexagons – Installed Stack Bond**



#### INTERNAL DOCUMENT - NOT FOR DISTRIBUTION

### Group 4

#### 11.25" x 11.75" Raine Random Linear









Gray Blend


White Blend

**Diamond Herringbone Mosaic** 

**Lantern Mosaic** 

**Herringbone Antique** 

#### 2"x4" Beveled Brick - 12×12 Mosaic







**Tender Grey** 

Taupe

#### INTERNAL DOCUMENT- NOT FOR DISTRIBUTION

### Group 4

12" x 12" Comet Stratos Mosaic



White Marble / Glass


12" x 12" Icicle Stratos Mosaic



Calcutta/ Glass Linear Mosaic

12' x 12" Ripple 2x8 Mosaic







12" x 12" Autumn Mist Stratos



Marble / Taupe Glass Mosaic

**Glossy Gray** 

#### INTERNAL DOCUMENT- NOT FOR DISTRIBUTION

Group 5



Arabesque Mosaic -Bianco Ice White 12" x 14"



**Arabesque Dolomite Mosaic** 




Striped Random Mosaic -Silver 12" x 12"



Verona Staggered -Polished 12" x 12"



Glossy Glass -Ice 2" x 4"



Meteor Random Mosaic -Lunar 12" x 12"






Diana Royal Slide -Polished Marble 12" x 16"



Fish Scale -Dolomite/Iceberg/Vanilla



Fish Scale -**Dolomite** 



Carrara Elongated Hex. **Recycled Glass Mosaic** 

#### INTERNAL DOCUMENT- NOT FOR DISTRIBUTION

### Group 5



Picket Mosaic – White 1" x 4"



Picket Mosaic – Grey Blend 1" x 4"



Petal Gems Recycled Glass Mosaic - Gray



Chevron Dolomite Mosaic



PicketCycle Recycled
Glass Mosaic - Woodvein



Crystal Stone Linear Mosaic – Pearl 12" x 12"



Glossy Glass -Clear Gray 2" x 4"



Verona Slide Polished Marble 12" x 16"

#### INTERNAL DOCUMENT - NOT FOR DISTRIBUTION

### **Group 1 Kitchen Cabinets**

### **36" Uppers -** Sinclair Birch Stain

\*Compatible w/Feature Package #1 Only (No Hardware)



**Saddle** 



Café

Cab FltPnl Bir

#### INTERNAL DOCUMENT- NOT FOR DISTRIBUTION

### **Group 2 Kitchen Cabinets**

### **42" Uppers –** Trenton Birch Stain

\*Compatible w/Feature Package #2
(which includes Features from Package #1)







**Umber** 

Cab RecPnl Mpl

#### INTERNAL DOCUMENT- NOT FOR DISTRIBUTION

### **Group 3 Kitchen Cabinets**

### 42" Uppers

\*Compatible w/All Feature Packages

### Landen Maple Stain



Sarsaparilla

### Lillian Purestyle



Colada



White

### Ellis Purestyle



White

#### INTERNAL DOCUMENT- NOT FOR DISTRIBUTION

All options are subject to change without notice. Option catalog to be used for estimates only. Option photos and images are for illustration purposes only and are not intended to be an exact representation of the final products or options. Revised 5-31-19.

Cab RecPnl PremMpl

# **Group 4 Kitchen Cabinets**


## 42" Uppers

\*Compatible w/All Feature Packages

### Winstead Maple Stain



### **Winstead Paint**



**White Paint** 

INTERNAL DOCUMENT- NOT FOR DISTRIBUTION

All options are subject to change without notice. Option catalog to be used for estimates only. Option photos and images are for illustration purposes only and are not intended to be an exact representation of the final products or options. Revised 5-31-19.

Cab SlbPnl Mpl

# **Group 4 Kitchen Cabinets**

## 42" Uppers

\*Compatible w/All Feature Packages

### **Brellin Purestyle**



INTERNAL DOCUMENT- NOT FOR DISTRIBUTION

All options are subject to change without notice. Option catalog to be used for estimates only. Option photos and images are for illustration purposes only and are not intended to be an exact representation of the final products or options. Revised 5-31-19.

Cab SlbPnl Mpl

# **Group 5 Kitchen Cabinets**

## 42" Uppers

\*Compatible w/All Feature Packages

### Korbett Maple Stain




**Flagstone** 













Greyhound

**White Paint** 

**Stone Gray Paint** 

#### INTERNAL DOCUMENT- NOT FOR DISTRIBUTION

All options are subject to change without notice. Option catalog to be used for estimates only. Option photos and images are for illustration purposes only and are not intended to be an exact representation of the final products or options. Revised 1-26-2020

Cab RecPnl GlzMpl

# **Group 5 Kitchen Cabinets, Cont.**

## 42" Uppers

\*Compatible w/All Feature Packages

### **Durham Purestyle**



Cab RecPnl GlzMpl

#### INTERNAL DOCUMENT- NOT FOR DISTRIBUTION

## **Kitchen Cabinet Features – Base Cabinets**

\*Features below are included in All Kitchen Cabinet Configurations unless otherwise noted.



**Easy Reach Base Corner** 



**Easy Reach Wall Corner** 



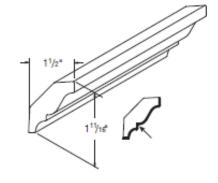
**Waste Basket** 



**Drawer Bank** 



**Crown Molding** 





INTERNAL DOCUMENT- NOT FOR DISTRIBUTION

# **DELUXE Kitchen Cabinet Features**

\*Includes Features from Packages #1 & #2 / (Some Items are ILO those in Previous Packages)

\*Compatible w/Cabinet Groups 3, 4, & 5

#### **Double Roll Trays**



**Rotating Reach Base Corner** 



**Upgraded Base Waste Basket** 



**Tall Crown** 



**Dove-Tail & Soft-Close Construction** 











INTERNAL DOCUMENT- NOT FOR DISTRIBUTION

# **GOURMET Built-In Kitchen Cabinet Features**

\*Includes some Features from Previous Packages (Some Items are ILO those in Previous Packages)

\*Compatible w/ Cabinet Groups 3, 4, & 5


**Sink Tilt Out** 



#### **Deco Panels**



**Under Cabinet Light Rail** 






#### Group 1 / Base



**Blanco City - 2 CM Quartz** 



**Majestic White - 3 CM Granite** 

#### INTERNAL DOCUMENT- NOT FOR DISTRIBUTION

### **Sensa Granite**

\*All Countertops are 3 CMs thick unless otherwise specified\*







White Napoli

### **Silestone Quartz**



**Group 2** 






**Blanco City 3 CM** 



**Coral Clay** 



**Grey Expo** 


#### INTERNAL DOCUMENT- NOT FOR DISTRIBUTION

## **Group 3**

# **Counter Tops for Kitchen**

\*All Countertops are 3 CMs thick unless otherwise specified\*

### **Silestone Quartz**









White Zeus

Lyra

Lagoon

**Royal Reef** 

#### INTERNAL DOCUMENT- NOT FOR DISTRIBUTION

## **Group 4**

### **Silestone Quartz**

\*All Countertops are 3 CMs thick unless otherwise specified\*



**Copper Mist** 



Lusso



**Desert Silver** 



**Pietra** 



**Stellar Snow** 

#### INTERNAL DOCUMENT- NOT FOR DISTRIBUTION

### Silestone Quartz / Sensa Granite

\*All Countertops are 3 CMs thick unless otherwise specified\*

### **Group 4**



Siberia (Granite)




**Ocean Jasper** 



**Pearl Jasmine** 



**Eternal Bella** 

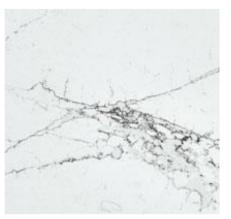


Eternal Statuario (Polished)

INTERNAL DOCUMENT- NOT FOR DISTRIBUTION

### **Silestone Quartz**


\*All Countertops are 3 CMs thick unless otherwise specified\*



**Ethereal Haze** 



**Ethereal Glow** 



Eternal Charcoal Soapstone Suede Finish



**Eternal Bianco Calcatta** 



Eternal Calcutta Gold
Polished or Suede Finish

#### INTERNAL DOCUMENT- NOT FOR DISTRIBUTION

**Group 5** 

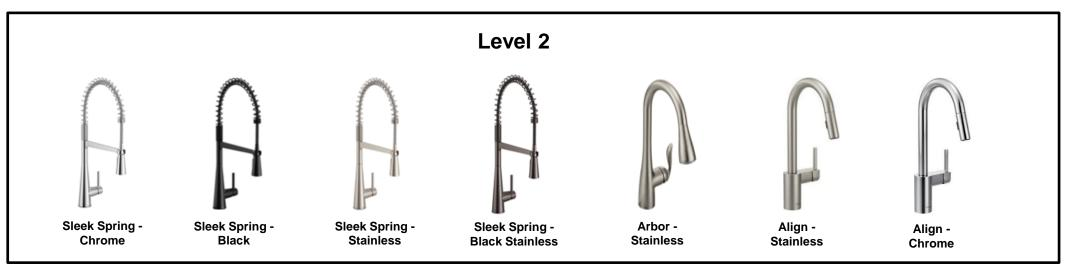
# **Kitchen Faucets**





#### INTERNAL DOCUMENT- NOT FOR DISTRIBUTION

# **Kitchen Faucets**





#### INTERNAL DOCUMENT- NOT FOR DISTRIBUTION

# **Kitchen Sinks**



Standard 50/50



60/40



Full - Single Bowl

#### INTERNAL DOCUMENT- NOT FOR DISTRIBUTION

# Kitchen Sinks, cont.

### **Granite Composite / Blanco Silgranit - Single Bowl Kitchen Sink**

Optional Upgrade













White

**Metallic Gray** 

Anthracite

Cafe

#### INTERNAL DOCUMENT- NOT FOR DISTRIBUTION

# **Entertainment Package**

Available on Select Plans Only.





\*STRUCTURAL Wet Bar (w/Sink)
Option also Available on Certain
Plans.\*

#### INTERNAL DOCUMENT- NOT FOR DISTRIBUTION

# **Group 1 Bathroom Cabinets**

### Sinclair Birch Stain







Café

Cab FltPnl Bir

#### INTERNAL DOCUMENT- NOT FOR DISTRIBUTION

# **Group 2 Bathroom Cabinets**

### Trenton Birch Stain







**Umber** 

Cab RecPnl Mpl

#### INTERNAL DOCUMENT- NOT FOR DISTRIBUTION

# **Group 3 Bathroom Cabinets**

### Landen Maple Stain



Sarsaparilla

### Lillian Purestyle



Colada



White

da





White

INTERNAL DOCUMENT- NOT FOR DISTRIBUTION

All options are subject to change without notice. Option catalog to be used for estimates only. Option photos and images are for illustration purposes only and are not intended to be an exact representation of the final products or options. Revised 5-31-19.


Cab RecPnl PremMpl

# **Group 4 Bathroom Cabinets**

### Winstead Maple Stain



### **Winstead Paint**



**White Paint** 

Cab SlbPnl Mpl

#### INTERNAL DOCUMENT- NOT FOR DISTRIBUTION

# **Group 4 Bathroom Cabinets**

### **Brellin Purestyle**



INTERNAL DOCUMENT- NOT FOR DISTRIBUTION

All options are subject to change without notice. Option catalog to be used for estimates only. Option photos and images are for illustration purposes only and are not intended to be an exact representation of the final products or options. Revised 5-31-19.

Cab SlbPnl Mpl

# **Group 5 Bathroom Cabinets**

### Korbett Maple Stain




**Flagstone** 







Greyhound



**Korbett Paint** 



INTERNAL DOCUMENT- NOT FOR DISTRIBUTION

All options are subject to change without notice. Option catalog to be used for estimates only. Option photos and images are for illustration purposes only and are not intended to be an exact representation of the final products or options. Revised 1-26-2020

Cab RecPnl GlzMpl

# **Group 5 Bathroom Cabinets, Cont.**

### **Durham Purestyle**



Cab RecPnl GlzMpl


#### INTERNAL DOCUMENT- NOT FOR DISTRIBUTION

\*All Countertops are 3 CMs thick unless otherwise specified\*

#### Group 1 / Base



**Blanco City - 2 CM Quartz** 



**Majestic White - 3 CM Granite** 



Blanco Maple – 1.6 CM Quartz
\*Standard Ctop @ Secondary Bath & Laundry
in Select Communities ONLY

#### INTERNAL DOCUMENT- NOT FOR DISTRIBUTION

### **Sensa Granite**

\*All Countertops are 3 CMs thick unless otherwise specified\*

Group 2



Silver Blue

White Napoli

**Silestone Quartz** 








**Blanco City 3 CM** 



**Coral Clay** 



**Grey Expo** 


#### INTERNAL DOCUMENT- NOT FOR DISTRIBUTION

## **Group 3**

# **Counter Tops for Bathrooms**

\*All Countertops are 3 CMs thick unless otherwise specified\*

### **Silestone Quartz**









**White Zeus** 

Lyra

Lagoon

**Royal Reef** 

#### INTERNAL DOCUMENT- NOT FOR DISTRIBUTION

### **Group 4**

### **Silestone Quartz**

\*All Countertops are 3 CMs thick unless otherwise specified\*



**Copper Mist** 



Lusso



**Desert Silver** 



**Pietra** 



**Stellar Snow** 

INTERNAL DOCUMENT- NOT FOR DISTRIBUTION

### Silestone Quartz / Sensa Granite

\*All Countertops are 3 CMs thick unless otherwise specified\*

## **Group 4**



Siberia (Granite)



Ocean Jasper



**Pearl Jasmine** 



**Eternal Bella** 

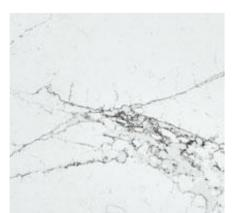


Eternal Statuario (Polished)


INTERNAL DOCUMENT- NOT FOR DISTRIBUTION

**Silestone Quartz** 

\*All Countertops are 3 CMs thick unless otherwise specified\*



**Ethereal Haze** 



**Ethereal Glow** 



Eternal Charcoal Soapstone Suede Finish



**Eternal Bianco Calcatta** 



Eternal Calcutta Gold
Polished or Suede Finish

#### INTERNAL DOCUMENT- NOT FOR DISTRIBUTION

**Group 5** 

# Owner's Bath Framed vs. Frameless Glass Option



Framed Glass
Walk-in Shower (Standard)



Frameless Glass
Walk-in Shower w/Optional 3/8" Heavy Glass

#### INTERNAL DOCUMENT - NOT FOR DISTRIBUTION

# **Optional Guest Bath Enclosures**



Framed Glass
Standard w/Walk-in Shower Option



Frameless Glass Upgrade
Walk-in Shower w/Optional 3/8"
Heavy Glass



Frameless Glass Upgrade @ Tub
Tub w/Optional 3/8" Heavy Glass

#### INTERNAL DOCUMENT - NOT FOR DISTRIBUTION

# **Optional Guest Bath Enclosures**



**Swinging-Door w/Optional Frameless Glass** 

Walk-in Shower w/Optional 3/8" Heavy Glass (Swinging Door vs. Bypass Door varies Per plan)

#### INTERNAL DOCUMENT - NOT FOR DISTRIBUTION


# **Bathroom wall tile**

#### **Included Ceramic Wall Tile**

With Coordinating 2" x 2" Floor Tile

### **Group 0 Ceramic**


With Coordinating 2" x 2" Floor Tile



Villa Blanco - 10"x13"



12" x 12"-Alabastrino - Blanco



12" x 12"- Travertino - Marfil

#### **Group 1 Ceramic**


With Coordinating 2" x 2" Floor Tile



12" x 12" Natural - Light



12" x 12" Boston- Ambar



12" x 12" Boston- Perla



12" x 12" Ferrara - Blanco

#### INTERNAL DOCUMENT- NOT FOR DISTRIBUTION

## **Bathroom wall tile** Group 2

#### 11" x 22" " Porcelain - installed Stack Bond or 25% offset w/coord, 2"x2" Shower Floor Tile



**Beach - White Surf** 



**Beach- Sand Dune** 



**Beach- Gray Pebble** 

#### 10" x 13" Positano II w/coordinating 2" x 2" Shower Floor Tile





10"x13" Positano II - Beige



10"x13" Positano II - Blanco





10"x13" Positano II - Gris

#### Subway Bright and Matte 4"x16" Installed Stack Bond or 25% Offset Horizontal w/coord. 2"x2"









Tender Grey - Available in Matte and Bright

#### INTERNAL DOCUMENT- NOT FOR DISTRIBUTION

### Group 3

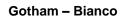
### 12"x24" Bond or 25% offset with coordinating 2"x2" Mosaic Shower Floor Tile











Alliance - White Sand

Alliance- Heather Gray







Trevi - Almond


Trevi - Silver

Trevi - Bianco

#### INTERNAL DOCUMENT- NOT FOR DISTRIBUTION

### Group 4

12" x 24" Suite Installed Stack Bond or 25% Offset with coordinating 2"x2" Mosaic Shower Floor Tile



8" x 24" Porcelain Installed Stack Bond or 25% Offset With Coordinating White Matte Hexagon Shower Floor Tile






Winter - Beige Winter - Gris Winter - Bianco Winter - Vison

#### INTERNAL DOCUMENT- NOT FOR DISTRIBUTION

### Group 4

12" x 24" Linen
Stack Bond or 25% Offset w/ coord. 2"x2" Shower Floor



Middleton Square 4"x12"
Stack or Running Bond w/ 2"x2" Hexagon Matte White Shower Floor



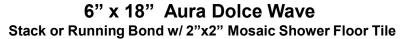


Linen - White

Latte

**Oxford White** 

**Urban Mist** 









Meringue

Latte

Cinnamon

#### INTERNAL DOCUMENT- NOT FOR DISTRIBUTION

### Group 5

12" x 24' Rectified Matte and/or Polished Porcelain Stack Bond or 25% Offset w/ 2x2" coord. Matte Shower Floor Tile



Carenza - Bianco Polished



Carenza - Oro Polished



Polar White - Polished



Pro - Ivory - Matte or Polished



Pro - Cement - Matte or Polished



Pro – Sand – Matte or Polished

#### INTERNAL DOCUMENT- NOT FOR DISTRIBUTION

### Group 6

#### 12" x 24" Stack bond or 25% offset w/coordinating 2"x2" Mosaic Shower Floor Tile







Nolita - Blanco

Winter Stone - Glacier Gray

### Ceramic Hexagons- Installed Stack Bond with Dot Mount, 2"x2" Shower Floor (No Listello Option)



Maiolica Hexagon Aqua Glossy 7"x8"



Maiolica Hexagon Blue Steel Glossy 7"x8"



Maiolica Hexagon Tender Gray Glossy 7"x8"



Flow – Cosmic Sapphire Matte Hexagon 8"x9"



Flow Hexagon Dark Gray Matte 8"x9"



Flow Hexagon White Matte 8"x9"

#### INTERNAL DOCUMENT - NOT FOR DISTRIBUTION

# Designer Listello Choices <u>Group 2-6</u>



4" x 12" Crystal Stone Linear Mosaic Pearl



12"x13" Midpark - Rainstorm



4" x 12" Meteor Random Mosaic Iron



4" x 12" Meteor Random Mosaic Lunar



4" x 12" Verona Staggered Polished - 5/8" x 1- 1/4" Mosaic



4" x 12" Aran Mosaic



4" x 12" Autumn Mist Linear Mosaic



4" x 12" Icicle Stratos Mosaic




6" x 12" Stratos Mosaic Light Charcoal



6" x 12" Stratos Mosaic White



Clear Gray Glossy Glass 2x4



Glossy Glass Ice Mosaic 2x4



3" x 12" Striped Silver Random Mosaic



4" x 12" Comet Stratos White Marble /glass



6" x 12" Raine Random Linear Gray Blend



6" x 12" Raine Random Linear White Blend



Time Grey 4" x 12"



Safi Elephant 4" x 12"



Carrera Stone Glass 3" x 12"

#### INTERNAL DOCUMENT- NOT FOR DISTRIBUTION

### **Designer Shower Floor Tile Choices**

### Group 4-6



Hexacycle Grey 11" x 13" Mosaic



Hexacycle Carrara 11" x 13" Mosaic



Hexagon White 2"x2" Matte



Hexagon Gray 2"x2" Matte



12"x 12" Snow White & Gray Octagonal Mosaic



Suite - Arabesque



Suite - Statue

### Recycled Glass Mosaics - eco-friendly & created from 100% recycled glass



PebbleCycle Mosaic – Carrara




PebbleCycle Mosaic – Grey



PennyCycle Mosaic – Carrara



PennyCycle Mosaic - Taupe



PennyCycle Mosaic – Grey



SquareCycle Mosaic - Grey

#### MATTE 2X2 SHOWER FLOOR MOSAICS



White



Biscuit



**Urban Putty** 



Architectural Gray



**Desert Gray** 

#### INTERNAL DOCUMENT- NOT FOR DISTRIBUTION

### **Included Accessories**



\*Bathroom Accessories will be the same throughout the Home.

#### INTERNAL DOCUMENT- NOT FOR DISTRIBUTION



**Level 1 Upgrades** 


\*Bathroom Accessories will be the same throughout the Home.











#### INTERNAL DOCUMENT- NOT FOR DISTRIBUTION



\*Bathroom Accessories will be the same throughout the Home.

### **Level 2 Upgrades**









#### INTERNAL DOCUMENT- NOT FOR DISTRIBUTION



\*Bathroom Accessories will be the same throughout the Home.

Level 2 Upgrades, Cont.





#### INTERNAL DOCUMENT- NOT FOR DISTRIBUTION



\*Bathroom Accessories will be the same throughout the Home.

### **Level 3 Upgrades**











#### INTERNAL DOCUMENT- NOT FOR DISTRIBUTION



# Owner's Bath Dual Handheld Showerhead Option

### Level 1 Upgrade



**Level 2 Upgrade** 




#### INTERNAL DOCUMENT- NOT FOR DISTRIBUTION



# **Shower Head Upgrade**

\*There is no Brushed Gold Option.

\*\*This ORB is NOT an exact match to the Boardwalk Mediterranean Bronze finish.



#### INTERNAL DOCUMENT- NOT FOR DISTRIBUTION



# **Other Bathroom Options**

### **Granite**

Included in Owner's Suite



White Corian or 1.6 Matrix
Standard Secondary Bath Ctops Vary Per Plan



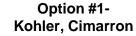
### **Optional Square Sinks**





Owner's Shower Wall Niche 12" by 12"

### Included-Sterling



**Powder Room Pedestals** 

Option #2-Kohler, Archer







#### **Commodes**








Level 2 Kohler 16.5"

#### INTERNAL DOCUMENT- NOT FOR DISTRIBUTION

# **Bathroom Wall Tile Options**



Standard Tile Height (Just above Shower Head)

Tile-to-Ceiling Upgrade (Cost Varies Depending upon level of wall tile chosen.)

#### INTERNAL DOCUMENT- NOT FOR DISTRIBUTION

# **Carpet Program (Shaw)**

### **Base Carpet Slider 2**



#### INTERNAL DOCUMENT- NOT FOR DISTRIBUTION

All options are subject to change without notice. Option catalog to be used for estimates only. Option photos and images are for illustration purposes only and are not intended to be an exact representation of the final products or options. Revised 10-26-19

88

# **Carpet Program (Shaw)**

### **Arrendale Solid**




Desert Sand (210)



**Arrendale Tonal** 









**Ornamental Gate (122)** 

**Barely There (720)** 

**Dolphin (520)** 

#### INTERNAL DOCUMENT- NOT FOR DISTRIBUTION



# **Carpet Program (Shaw)**

### **Crestwood Hills**









Sand Dollar (106)

Abalone (153)

**Pewter (550)** 

Sterling (500)

### **Westridge Cove**









INTERNAL DOCUMENT- NOT FOR DISTRIBUTION

# **Carpet Program (Shaw)**

### **Rehobeth Way**



Mist (101)



**Pearl (103)** 



Stone (104)



Toast (110)



Rock Wall (504)



Twine (108)

#### INTERNAL DOCUMENT - NOT FOR DISTRIBUTION

# **Carpet Program (Shaw)**

## **Group 3**













Soft Fleece (1201)

**Desert Light (1211)** 

Winter Dunes (1231)

### **Vinnings Walk**











Feather (502)

Steel Beam (504)

#### INTERNAL DOCUMENT- NOT FOR DISTRIBUTION

# **Carpet Program (Shaw)**

### **Earlmont**



Etched Glass (172)



**Balanced Beige (193)** 



193) Realist (196)



Studio Taupe (194)

#### INTERNAL DOCUMENT- NOT FOR DISTRIBUTION

# **Engineered Hardwood Flooring, (Shaw)**

## **Group 2**

### 5" Kallista Hickory, Hand Scraped Finish







Trellis (5089)




**Stepping Stone (7080)** 



Hillside (7082)

### 3"/5"/7" Astoria Birch- Wire Brushed

3/8" Muted Wood Grain



Bayfront (493)



Windsurf (5034)



**Crescent Beach (1023)** 



Oceanside (529)

INTERNAL DOCUMENT- NOT FOR DISTRIBUTION

# **Engineered Hardwood Flooring**

# **Group 3**













**Majesty (7014)** 

## **Avington Oak**



**Harbour (1089)** 



Voyage (7074)

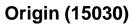


Port (7075)

INTERNAL DOCUMENT- NOT FOR DISTRIBUTION

# **Engineered Hardwood Flooring**







**Chestnut (17040)** 



Dove (1089)



Fawn (11055)



**Flaxen 12014** 



**Umber 17033** 



**Hazel 17036** 

INTERNAL DOCUMENT- NOT FOR DISTRIBUTION



# **Engineered Hardwood Flooring**

### **Group 4**

### **8" Arbor Glade**



Earl's Court (19010)



Pembridge (15027)



Queen's Gate (11033)



St. Charles (17023)






**Clam Shell (15007)** 

#### INTERNAL DOCUMENT- NOT FOR DISTRIBUTION

# **Engineered Hardwood Flooring**

### Group 4, Cont.

### **8" Arbor Shores**



**Cambridge (17024)** 



Kent (19011)

### 7.5" Kendall Knoll



Melody (1077)



Watercolor (2053)



Lyric (1072)

#### INTERNAL DOCUMENT- NOT FOR DISTRIBUTION

# **Luxury Vinyl Plank**

Floor (Shaw)

## **Group 1**

### **5" Mission Plus**



**Silo Pine, 00190** 



**Loft Pine, 05047** 

### 7" Mission Plus



Whitefill Oak (00913)



**Cut Pine (01005)** 



**Ripped Pine (07047)** 



**Wire Walnut (07040)** 

#### INTERNAL DOCUMENT- NOT FOR DISTRIBUTION

All options are subject to change without notice. Option catalog to be used for estimates only. Option photos and images are for illustration purposes only and are not in INTERNAL DOCUMENT-NOT FOR DISTRIBUTION



# **Luxury Vinyl Plank**

Floor (Shaw)

# **Group 2**

### 9" Cullen Ave





Silver Oak (5003)



9" Cambriage







9" Oleander






#### INTERNAL DOCUMENT- NOT FOR DISTRIBUTION



# **Luxury Vinyl Plank**

**Group 2** 

Floor (Shaw)



#### INTERNAL DOCUMENT- NOT FOR DISTRIBUTION



# **Floor Tile**

### **Included Feature**

18" x 18" ceramic Installed Straight or Diagonal







**Travertino- Marfil** 

#### INTERNAL DOCUMENT- NOT FOR DISTRIBUTION

18" x 18" Ceramic
Installed Straight or Optional Upgrade to Diagonal



Naturale - Light



**Boston Perla** 



**Boston Amber** 



Ferrara Blanco

#### INTERNAL DOCUMENT- NOT FOR DISTRIBUTION

# **Floor Tile**

# Group 2

### Porcelain Installed Straight or Optional Upgrade to Diagonal

22" x 22"



Beach - Gray Pebble



Beach - White Surf



Beach - Sand Dune

21" x 21"



Positano II - Gris



Positano II - Blanco



Positano II - Beige

#### INTERNAL DOCUMENT- NOT FOR DISTRIBUTION

12" x 24" Installed Stack Bond or Optional Upgrade to 25% Offset



#### INTERNAL DOCUMENT- NOT FOR DISTRIBUTION

6" x 24" Installed 25% Offset



Forest - Mystic



Forest - Liana

12" x 24"
Installed Stack Bond or Upgrade to 25% Offset




Linen - White

#### INTERNAL DOCUMENT- NOT FOR DISTRIBUTION

12" x 24" Suite
Installed Stack Bond or Optional Upgrade to 25% Offset



Suite- Arabesque



Suite - Statue

6" x 36" Mt. Royale Installed 25% Offset



**Natural** 



Gray

#### INTERNAL DOCUMENT- NOT FOR DISTRIBUTION

# **Floor Tile** Group 5

# 24" x 24" Porcelain Installed Straight or Optional Upgrade to Diagonal




Carenza Polished - Bianco



Carenza Polished - Oro



Pro - Cement Matte or Polished 24" x 24"



Pro – Ivory Matte or Polished 24" x 24" Matte or Polished 24" x 24"



Pro - Sand

# Flamant II 8" x 33" Installed 25% Offset



White

# INTERNAL DOCUMENT - NOT FOR DISTRIBUTION

# Floor Tile

# Group 6

# 9" x 40" Yukon and Cottage Style Tiles Installed 25% Offset



Yukon - Klondike



Cottage - Fassa



**Cottage - Ortles** 



Cottage - Selva

### INTERNAL DOCUMENT- NOT FOR DISTRIBUTION

# Floor Tile Group 6

Polar – White Polished 24" x 24"

Bathrooms Only!

# 6" x 36" Porcelain Plank - Installed 25% Offset



Mt. Royale - Pecan



Nolita - Blanco 18"x36"



Winter Stone Glacier Grey 18"x36"

# 8" x 48" Porcelain Plank - Installed 25% Offset



# INTERNAL DOCUMENT - NOT FOR DISTRIBUTION

# **Garage Floor Epoxy**



\*Stucco Wall with Epoxy Floor Package also Available

### INTERNAL DOCUMENT- NOT FOR DISTRIBUTION

# **Door Hardware and Bathroom Fixtures** Included Chrome Hardware

Schlage Torino

### INTERNAL DOCUMENT- NOT FOR DISTRIBUTION

Schlage Seville

All options are subject to change without notice. Option catalog to be used for estimates only. Option photos and images are for illustration purposes only and are not intended to be an exact representation of the final products or options. Revised 1-25-2020.

\*\*Hardware style is community specific.



### INTERNAL DOCUMENT- NOT FOR DISTRIBUTION

All options are subject to change without notice. Option catalog to be used for estimates only. Option photos and images are for illustration purposes only and are not intended to be an exact representation of the final products or options. Revised 1-25-2020.

\*\*Hardware style is community specific.



### INTERNAL DOCUMENT- NOT FOR DISTRIBUTION

Satin Brass Hardware / Satin Bronze Fixtures















### INTERNAL DOCUMENT- NOT FOR DISTRIBUTION

Included Chrome Hardware

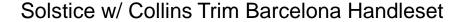














### INTERNAL DOCUMENT- NOT FOR DISTRIBUTION

<sup>\*\*</sup>Hardware style is community specific.















Solstice w/ Collins Trim Barcelona Handleset

### INTERNAL DOCUMENT- NOT FOR DISTRIBUTION

All options are subject to change without notice. Option catalog to be used for estimates only. Option photos and images are for illustration purposes only and are not intended to be an exact representation of the final products or options. Revised 1-25-2020.

n

<sup>\*\*</sup>Hardware style is community specific.



### INTERNAL DOCUMENT- NOT FOR DISTRIBUTION

# **Interior Paint Options**

Worldly Gray Agreeable gray Natural choice Kilim beige Nomadic desert SW 7043 SW 7011 SW 6106 SW 7029 SW 6107 **Included Color** Repose Gray Accessible Beige City Loft Balanced beige **Passive** SW 7015 SW 7036 SW 7631 SW 7037 SW 7064 \*\*True Paint Color is best Chosen in Person **Contracts signed Now Offering** 1/29 or later eligible **Bright White Paint** to receive SW 7007 **Extra White Paint** SW 7007

INTERNAL DOCUMENT- NOT FOR DISTRIBUTION


# **Interior Finishes**



Standard 3 1/4" Baseboard



5 1/4" Baseboard



Crown Molding- 5 1/4"

### INTERNAL DOCUMENT- NOT FOR DISTRIBUTION

# **Interior Door Options**





### INTERNAL DOCUMENT- NOT FOR DISTRIBUTION


# **Den Doors**



<u>Den Option</u>
Standard, private, double-doors
(no glass)



**Den Option**Optional glass doors w/o grids



**Den Option**Optional glass doors w/grids

### INTERNAL DOCUMENT- NOT FOR DISTRIBUTION



# Washer & Dryer



WTW5057LW / WGD5050LW

Standard

### INTERNAL DOCUMENT- NOT FOR DISTRIBUTION



# Washer & Dryer



**Optional Pedestal** 



**WFP2715HW** 

WFW560CHW / WGD5620HW

Level - 1

# INTERNAL DOCUMENT - NOT FOR DISTRIBUTION



# Washer & Dryer



**Optional Pedestal** 



WFP2715HC

MHW8630HC / MGD8630HC

Level - 2


# INTERNAL DOCUMENT - NOT FOR DISTRIBUTION

# **Electrical Options**











# Lighting Package with Keyless Entry

# Package Includes:

1. Addt'l Light & GFI Outlet in Garage, 2. Keypad @ Garage, 3. Flood Lights on Rear Corners of Home, & 4. Recessed Lights in Standard Lanai (# varies per plan)

### INTERNAL DOCUMENT- NOT FOR DISTRIBUTION

# **Security & Entertainment**

A Vitex Representative will Describe the many Home Automation Features

Available to you at your Personal Design Appointment



### INTERNAL DOCUMENT- NOT FOR DISTRIBUTION

# SMART HOME

SMART FROM THE GROUND UP

**SMART HOME BASE:** EVERY HOME IS PREWIRED FOR CONNECTIVITY









### INTERNAL DOCUMENT- NOT FOR DISTRIBUTION



### **UPGRADE PACKAGE:** OUR MOST POPULAR UPGRADES IN ONE PACKAGE



### **VOICE CONTROL**

Adjust connected features just by speaking-no need to find the controllers for everything.



### WIRELESS ACCESS POINT

Minimizes gaps in Wi-Fi coverage. So no more being stuck in one room to use the Internet.



### CLIMATE CONTROL

Never too cold. Never too hot. Save money when the system learns your schedule.



### **GARAGE DOOR**

Flexibility to open/close even when you're not home.



### FRONT DOOR LOCKS

Know your front door is secure at all times. Lock and unlock it even when you're not home.



### WHITE GLOVE SERVICE

Don't worry about setup. It will all be set up and ready to use.

### ÀLA CARTE OPTIONS: BASED ON WHAT IS AVAILABLE IN YOUR AREA

ENTRY LIGHTING ADDITIONAL DOOR LOCKS SMART SWITCHES

HOME THEATER USB OUTLETS AUTOMATED IRRIGATION

SOUND & MUSIC SMART APPLIANCES DISTRIBUTED AUDIO

### INTERNAL DOCUMENT- NOT FOR DISTRIBUTION

# <u>L</u>

# **Lighting & Low Voltage**

# **Recessed LED Lighting**







Pendant Pre-Wire

# **Interior Flat Panel TV Prep**






**Exterior Flat Panel TV Prep** 

### INTERNAL DOCUMENT- NOT FOR DISTRIBUTION

# Standard Pool & Pool w/Spa Renderings



\*Custom Pool Options Available - Sit down with our pool professionals to design and price your custom pool and spa. (By appointment only.)

# INTERNAL DOCUMENT - NOT FOR DISTRIBUTION

# **Standard Pool & Optional Water Feature**



Standard Pool



Optional Raised Wall Water Feature

# INTERNAL DOCUMENT - NOT FOR DISTRIBUTION

# **Standard Pool w/Spa & Water Feature**



Standard Pool w/Spa




Standard Pool w/Spa & Raised Wall Water Feature

\*Custom Pool Options Available - Sit down with our pool professionals to design and price your custom pool and spa. (By appointment only.)

# INTERNAL DOCUMENT - NOT FOR DISTRIBUTION

# **Pool & Patio Paver Options**









Gold / Rust / Brown Mix


Sand / Rust / Charcoal Mix

# INTERNAL DOCUMENT - NOT FOR DISTRIBUTION

# **Pool Accent Tiles**



Granito
Piedra
Multicolor –
Glossy Finish



San Marino – Matte Finish



Mountain Stream – Matte Finish



Milan — Matte Finish

# INTERNAL DOCUMENT - NOT FOR DISTRIBUTION

# THANK YOU!







### INTERNAL DOCUMENT- NOT FOR DISTRIBUTION